

# Isolation of Planar Four-Membered Aromatic Systems by Using Confined Spaces of Cobalt Pentaaryl[60]fullerene Complexes

Masashi Maruyama,<sup>†</sup> Jing-Dong Guo,<sup>‡</sup> Shigeru Nagase,<sup>‡</sup> Eiichi Nakamura,<sup>†</sup> and Yutaka Matsuo<sup>\*,†</sup>

<sup>†</sup>Department of Chemistry, The University of Tokyo, Hongo, Bunkyo-ku, Tokyo 113-0033, Japan

<sup>†</sup>Department of Theoretical and Computational Molecular Science, Institute for Molecular Science, Myodaiji, Okazaki, Aichi 444-8585, Japan

Supporting Information

**ABSTRACT:** As a new class of neutral closed-shell aromatic four-membered ring systems,  $CoE_3$  (E = S, Se) was constructed inside the bowl-shaped space of pentaaryl[60] fullerene. X-ray crystallographic analysis of  $CoS_3(\eta^5-C_{60}Ar_5)$ revealed that the  $CoS_3$  unit is planar, and DFT calculations suggested an aromatic  $6\pi$ -electron system. Steric protection by the pentaaryl[60]fullerene ligand is critical for isolation and characterization of the aromatic hetero cobaltacyclobutane. Unique reactivity of the  $CoS_3$  unit was demonstrated by disruption of  $6\pi$ -conjugation with abstraction of the sulfur atom, affording a dimer,  $[CoS_2(\eta^5-C_{60}Ar_5)]_2$ . This work provides new insight into the aromaticity of four-membered ring systems and advances the understanding of aromatic organometallic compounds.

A romaticity,<sup>1</sup> one of the most useful concepts in chemistry, enables the stability of cyclic compounds to be predicted without complex analysis or calculation; however, the extent to which this concept can be applied keeps expanding. Toward that end, considerable efforts have been made to prepare unconventional cyclic heavy-atom analogues of aromatic organic compounds,<sup>2</sup> exotic aromatic species,<sup>3</sup> and aromatic metal clusters.<sup>4</sup> However, research into small cyclic compounds is still lacking, and our understanding of the strain and orbital overlap in such systems is limited. In particular, the synthetic accessibility of four-membered rings is low, owing to the low stability of species that satisfy the Hückel 4n + 2 rule: highly reactive dication,<sup>5</sup> dianion,<sup>6</sup> or biradical<sup>5b,7</sup> species are usually required in the case of  $2\pi$  or  $6\pi$  conjugated systems (Figure 1a). Hence, although many theoretical studies<sup>8</sup> have been reported, experimental studies are scarce.

In previous studies on reactive aromatic compounds,<sup>5–7</sup> the steric hindrance of bulky protecting groups such as trialkyl silyl groups has often been exploited, but such a conventional approach is insufficient for aromatic compounds to which bulky substituents cannot be attached. On the other hand, the use of bowl- or cage-shaped confined spaces is a promising approach for isolation of reactive species.<sup>9</sup> Here, we report the synthesis and full characterization of novel four-membered aromatic systems consisting of planar cobalt trichalcogenide compounds, protected inside a bowl-shaped confined space of pentaaryl-[60]fullerene.<sup>10</sup> The isolated cyclic CoE<sub>3</sub> (E = S, Se) substance is neutral and has a closed shell. Cyclic CoE<sub>3</sub> represents a new

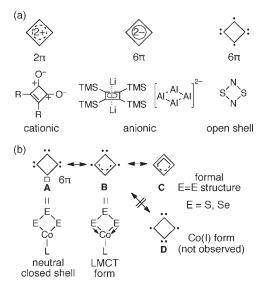


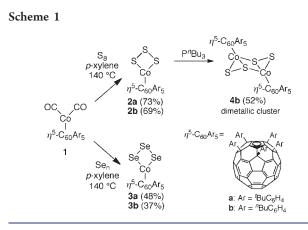
Figure 1. Aromatic four-membered rings and their electronic structures. (a) Previous examples. (b) A cyclic cobalt trichalcogenide complex and its electronic structure (only lone pairs perpendicular to the  $CoE_3$  plane are shown). L is a bowl-shaped ligand.

class of  $6\pi$  aromaticity based on the conjugation of three lone pairs of the chalcogenides and one vacant d-orbital of the cobalt atom (Figure 1b).

Novel cobalt trichalcogenide complexes were synthesized by thermal reaction of a cobalt dicarbonyl complex  $Co(\eta^5-C_{60}Ar_5)$ - $(CO)_2$  (1)<sup>11</sup> with elemental sulfur or selenium (Scheme 1). The reactions proceeded without formation of other polychalcogenides, selectively affording thermally stable, green trichalcogenide complexes  $\operatorname{CoE}_3(\eta^5 - \operatorname{C}_{60}\operatorname{Ar}_5)$  (2: E = S; 3: E = Se) in good yields.<sup>12</sup> This observation implies that specific stabilization effects are involved in the formation of the tetraatomic systems. The unambiguous structure of the cobalt trichalcogenide unit was determined for compound 2a by X-ray single-crystal crystallographic analysis of  $2a \cdot (C_6H_6)_{2.5}$  and  $2a \cdot (C_8H_{10})_2$  (Figure 2). In the crystal packing of  $2a \cdot (C_6H_6)_{2.5}$ , C-H/ $\pi$  coordination was found between C<sub>6</sub>H<sub>6</sub> and the four-membered  $CoS_3$  ring (Figure 2b), while *p*-xylene was not located in the C60Ar5-space because of its steric bulkiness (Figure S1, Supporting Information [SI]). The CoS<sub>3</sub> units in both cocrystals were found to have a planar, nearly square structure with Co-S

Received: December 21, 2010 Published: April 18, 2011

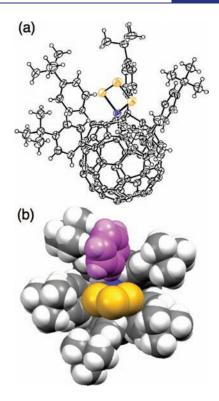




bond lengths of 2.12-2.15 Å and S-S bond lengths of 2.01-2.03 Å. As determined from the crystal structure, the metal center is a coordinatively unsaturated 16-electron Co<sup>III</sup> species (Figure 1b, form A).<sup>13</sup> In addition to the large contribution from form A, the clearly shorter Co-S bond length in comparison with those of other cobalt polysulfide complexes, whose bond lengths are 2.23-2.25 Å (Figure S3, SI),<sup>14</sup> indicates that there are considerable contributions of LMCT interactions in form **B**.<sup>15</sup> We also can expect plausible small contributions from form C, which is a formal S=S bond structure.<sup>16</sup> We can rule out form **D** containing Co(I) species and open shell structure on the sulfur atoms, because the compound is ESR-silent. Thus, cyclic  $6\pi$ -electron aromatic conjugation, consisting of three lone pairs on the sulfur atoms and one unoccupied d-orbital on the cobalt atom, was found to make the dominant contribution to the four-membered CoS<sub>3</sub> ring structure. The planarity of the ring and high selectivity of formation are in good agreement with aromaticity. More direct evidence of aromaticity was obtained with the unusual downfield-shift of <sup>1</sup>H NMR signals of five aryl groups. In compound 2a, the signal due to ortho protons of the aryl groups was observed at 8.32 ppm. This value is quite a large shift from those of previously reported  $\eta^5$ - and  $\eta^1$ -C<sub>60</sub>Ar<sub>5</sub> metal complexes<sup>17</sup> which show the value in the range from 7.5 to 7.9. We ascribe this downfield-shift to the diatropic ring current in the central CoS<sub>3</sub> ring.

Next, we investigated the electronic properties of these aromatic four-membered rings in detail. The low reduction potential of the CoS<sub>3</sub> unit in this compound supports the main contribution from form A: the first reduction potential of 2b at  $-1.09 \,\mathrm{V} \,(\mathrm{vs}\,\mathrm{Fc}/\mathrm{Fc}^+)$  is ascribed to the electron-deficient Co^{\mathrm{III}} atom, while the second reduction wave at -1.54 V is assigned to one-electron reduction of the pentaaryl[60]fullerene ligand (Figure 3b). The electron-donating nature of the trisulfide ligand was confirmed from the oxidation waves at 0.62 and 0.91 V (Figure 3a). A charge transfer band from the ligands (sulfur atoms) to the metal atom (LMCT band; green color,  $\lambda = 667$  nm for 2b, Figure S2, SI)<sup>15</sup> was observed to show good agreements with the above discussion. Selenium analogue 3 showed similar electrochemical (Figures 3a and 3b) and photophysical (Figure S2, SI) properties as 2, suggesting that 3 has aromatic character similar to that of **2**.

Complementing the experimental studies, DFT calculations were conducted to investigate the characteristic electronic structures of the cobalt trichalcogenides. Cobalt trisulfide complex **2a** was used to examine the nature of the aromatic molecular orbitals (Figure 3c and d, and Figure S7 [SI]). As a result, one  $d_{yz}$ -orbital on Co and three axial lone pairs on the sulfur atoms were observed



**Figure 2.** (a) ORTEP drawing of the crystal structure of  $2a \cdot (C_6H_6)_{2.5}$  with 50% probability (solvent molecules omitted for clarity). (b) Spacefilling drawing of 2a, showing coordination of  $C_6H_6$  (pink) to  $CoS_3$ .

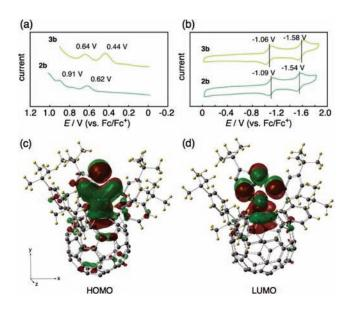
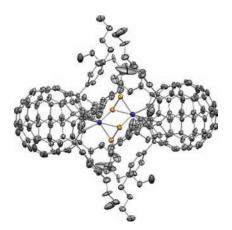


Figure 3. (a) Differential pulse voltammograms of 2b and 3b in CH<sub>2</sub>Cl<sub>2</sub> (TBAP as supporting electrolyte). (b) Cyclic voltammograms of 2b and 3b under the same conditions. (c,d) Frontier orbitals of 2a (B3LYP, Co: LANL2DZ, others: 6-31G<sup>\*</sup>).

for both the HOMO and LUMO. This result fairly well explains the LMCT from the occupied  $\pi$ -orbital of a sulfur atom to the vacant  $d_{yz}$ -orbital of the cobalt atom. This charge transfer interaction can be regarded as a part of cyclic  $d-\pi$  conjugation. The large negative NICS(1)<sup>18</sup> value of -12 also supports the presence of aromaticity in the four-membered ring. In addition, a clear evidence



**Figure 4.** Crystal structure of **4b** with thermal ellipsoid plotted at 30% probability (hydrogen atoms and solvent molecules are omitted for clarity).

of  $\pi$ -aromaticity was obtained in NICS-scan calculations<sup>19</sup> for an out-of-plane component (NICS<sub>zz</sub>), which showed respectable negative values (up to -8) at 1-2 Å above the CoS<sub>3</sub> plane, indicating the magnetic shielding from aromatic  $\pi$ -electrons of the CoS<sub>3</sub> ring (Figure S4, SI).

Resonance in the CoS<sub>3</sub> ring was studied by using second-order perturbation theory to estimate the structure of a model compound, CpCoS<sub>3</sub> (Figures S5 and S6, SI). The donor—acceptor stabilization from the p<sub>z</sub>-orbital on the sulfur atoms (lone pair) to the d<sub>yz</sub>-orbital on Co (vacant d-orbital) was estimated to be 22.5 kcal/mol (form B in Figure 1b). In addition, resonance stabilization from one S=S bond (form C in Figure 1b) was estimated to be 4.1 kcal/mol. In our analysis, the degree of  $\pi$ -electron delocalization in the CoS<sub>3</sub> ring was comparable to that in a thiophene as a representative sulfur-containing aromatic molecule (SI).

The uniqueness of this  $CoE_3$  system can also be seen through a comparison with previously reported  $MS_3$  complexes (M = Ti and Re).<sup>20</sup> Because these complexes have coordinatively saturated metal centers or nonplanar  $MS_3$  rings, the systems are not aromatic. In contrast, the present cobalt  $C_{60}Ar_5$  compounds have a sterically confined space, which rigorously excludes highly coordinating compounds; this allows isolation of coordinatively unsaturated  $CoS_3$  species. When an ordinary cyclopentadienyl derivative,  $CpCo(CO)_2$ , is used for a reaction with elemental sulfur under the same conditions, the reaction gives a mixture of oligomerized Co-S clusters such as  $Cp_4Co_4S_4$ .<sup>21</sup> A less bulky  $C_{60}Me_5$  derivative,  $Co(\eta^5-C_{60}Me_5)(CO)_2$ , did not afford the corresponding  $CoS_3$  complex, suggesting the importance of the bowl-shaped confined space.

Unique reactivity of the CoS<sub>3</sub> unit was also demonstrated by intentionally disrupting the  $6\pi$  conjugation. From trisulfide complex **2b**, one sulfur atom was abstracted by reaction with one equivalent of P<sup>n</sup>Bu<sub>3</sub> in toluene at room temperature. The product was a cluster complex **4b**, which we postulate to be the dimerization product of the most likely intermediate CoS<sub>2</sub>-(C<sub>60</sub>Ar<sub>5</sub>) (Scheme 1, Figures 4 and S8 [SI]). A nonaromatic coordinatively unsaturated CoS<sub>2</sub> complex, generated in situ, is highly unstable and readily dimerizes to achieve an 18-electron configuration. From X-ray crystallographic analysis of **4b**  $\cdot$  (C<sub>7</sub>H<sub>8</sub>)<sub>2</sub>, the geometry of the Co<sub>2</sub>S<sub>4</sub> moiety was found to be essentially the same as that of Cp<sup>\*</sup><sub>2</sub>Co<sub>2</sub>S<sub>4</sub>, likely owing to steric repulsion of the bulky  $C_{60}Ar_5$  ligands. It is noteworthy that a small change at the substituents on the phenyl groups, from "Bu (2b) to <sup>t</sup>Bu (2a), strongly affected the reactivity: the more bulky trisulfide complex 2a did not react with P<sup>n</sup>Bu<sub>3</sub> at all, showing the tunability of the bowl-shaped confined spaces. These results also demonstrate that trisulfide complexes can be used as starting materials for precise syntheses of metal–sulfur clusters.

In conclusion, by utilizing the bowl-shaped confined space of pentaaryl[60]fullerene, we successfully prepared a series of  $6\pi$ -electron cobalt trichalcogenide complexes, which are neutral four-membered aromatic species. The following evidence supports the conclusion that these four-membered rings are aromatic: (1) high planarity of the four-membered ring, (2) short Co-S bond distances, (3) high stability and excellent selectivity in formation of complexes, (4) strongly delocalized  $6\pi$ -electron molecular orbitals with high resonance energies, (5) a large negative NICS(1) value, and (6) severe destabilization upon disruption of the  $6\pi$ -electron structure. The findings reported here will advance the understanding of exotic aromatic compounds and open new avenues of materials science research on interesting  $\pi$ -electron systems

## ASSOCIATED CONTENT

**Supporting Information.** Synthetic procedures, spectral data, details of DFT studies on model compound, and crystal-lographic data for **2a** and **4b** (CIF). This material is available free of charge via the Internet at http://pubs.acs.org.

#### AUTHOR INFORMATION

**Corresponding Author** matsuo@chem.s.u-tokyo.ac.jp

#### ACKNOWLEDGMENT

This work was financially supported by the Japan Society for the Promotion of Science (JSPS) through its "Funding Program for Next Generation World-Leading Researchers" and MEXT, Japan (KAKENHI, No. 22000008 and the Global COE program).

### REFERENCES

(1) Minkin, V. I.; Glukhovtsev, M. N.; Simkin, B. Y. Aromaticity and Antiaromaticity: Electronic and Structural Aspects; John Wiley & Sons: New York, 1994.

(2) Saito, M.; Sakaguchi, M.; Tajima, T.; Ishimura, K.; Nagase, S.; Hada, M. *Science* **2010**, 328, 339–342.

(3) Abersfelder, K.; White, A. J. P.; Rzepa, H. S.; Scheschkewitz, D. Science **2010**, 327, 564–566.

(4) Li, X.; Kuznetsov, A. E.; Zhang, H.-F.; Boldyrev, A. I.; Wang, L.-S. Science **2001**, 291, 859–861.

(5) (a) Estarellas, C.; Rotger, M. C.; Capó, M.; Quiñonero, D.;
Frontera, A.; Costa, A.; Deyà, P. M. Org. Lett. 2009, 11, 1987–1990. (b)
Passmore, J.; Sutherland, G. W.; White, P. S. J. Chem. Soc., Chem. Comm. 1980, 330–331.

(6) (a) Sekiguchi, A.; Matsuo, T.; Watanabe, H. J. Am. Chem. Soc. **2000**, 122, 5652–5653. (b) Lee, V. Y.; Takanashi, K.; Matsuno, T.; Ichinohe, M.; Sekiguchi, A. J. Am. Chem. Soc. **2004**, 126, 4758–4759.

(7) (a) Mikulski, C. M.; Russo, P. J.; Saran, M. S.; MacDiarmid, A. G.; Garito, A. F.; Heeger, A. J. *J. Am. Chem. Soc.* **1975**, *97*, 6358–6363.
(b) Niecke, E.; Fuchs, A.; Baumeister, F.; Nieger, M.; Schoeller, W. W. Angew. Chem., Int. Ed. Engl. **1995**, *34*, 555–557.

(8) For example (a) Zandwijk, G. v.; Janssen, R. A. J.; Buck, H. M. J. Am. Chem. Soc. 1990, 112, 4155–4164. (b) Krossing, I.; Passmore, J. Inorg. Chem. 1999, 38, 5203–5211. (c) Jung, Y.; Heine, T.; Schleyer, P. v. R.; Head-Gordon, M. J. Am. Chem. Soc. 2004, 126, 3132–3138. (d) Kleinpeter, E.; Koch, A.; Shainyan, B. A. J. Mol. Struct. (THEOCHEM) 2008, 863, 117–122.

(9) For example (a) Momenteau, M.; Reed, C. A. Chem. Rev. 1994,
94, 659–698. (b) Okachi, T.; Onaka, M. J. Am. Chem. Soc. 2004,
126, 2306–2307. (c) Mal, P.; Breiner, B.; Rissanen, K.; Nitschke, J. R.
Science 2009, 324, 1697–1699.

(10) (a) Sawamura, M.; Iikura, H.; Nakamura, E. J. Am. Soc. Chem.
1996, 118, 12850–12851. (b) Matsuo, Y.; Muramatsu, A.; Tahara, K.;
Koide, M.; Nakamura, E. Org. Synth. 2006, 83, 80–87. (c) Matsuo, Y.;
Nakamura, E. Chem. Rev. 2008, 108, 3016–3028.

(11) Matsuo, Y.; Maruyama, M.; Gayathri, S. S.; Uchida, T.; Guldi, D. M.; Kishida, H.; Nakamura, A.; Nakamura, E. J. Am. Chem. Soc. 2009, 131, 12643–12649.

(12) Compounds 2a and 2b are air-stable, NMR-active, and ESR-silent.

(13) Baird, H. W.; White, B. M. J. Am. Chem. Soc. 1966, 88, 4744-4745.

(14) (a) Burschka, v. C.; Leonhard, K.; Werner, H. Z. Anorg. Allg. Chem. **1980**, 464, 30–36. (b) Brunner, H.; Janietz, N.; Meier, W.; Sergeson, G.; Wachter, J.; Zahn, T.; Ziegler, M. L. Angew. Chem., Int. Ed. Engl. **1985**, 24, 1060–1061.

(15) (a) Campion, B. K.; Heyn, R. H.; Tilley, T. D. J. Chem. Soc., Chem. Commun 1988, 278–280. (b) Kölle, U.; Kossakowski, J. J. Chem. Soc., Chem. Commun 1988, 549–551. (c) Mashima, K.; Kaneyoshi, H.; Kaneko, S.; Mikami, A.; Tani, K.; Nakamura, A. Organometallics 1997, 16, 1016–1025. (d) Mashima, K.; Matsuo, Y.; Tani, K. Organometallics 1999, 18, 1471–1481.

(16) See HOMO-9 in Figure S6 of the SI.

(17) (a) Herber, R. H.; Nowik, I.; Matsuo, Y.; Toganoh, M.;
Kuninobu, Y.; Nakamura, E. *Inorg. Chem.* 2005, 44, 5629–5635.
(b) Halim, M.; Kennedy, R. D.; Khan, S. I.; Rubin, Y. *Inorg. Chem.* 2010, 49, 3974–3976.

(18) NICS value of the point 1-Å above the center of the gravity of  $CoS_{3}$ .

(19) Stanger, A. J. Org. Chem. 2006, 71, 883–893.

(20) (a) Bird, P. H.; McCall, J. M.; Shaver, A.; Siriwardane, U. Angew. Chem., Int. Ed. Engl. 1982, 21, 384–385. (b) Shaver, A.; McCall, J. M. Organometallics 1984, 3, 1823–1829. (c) Horbert, S. E.; Noll, B. C.; DuBois, M. R. Organometallics 2001, 20, 1370–1375.

(21) (a) Uchtman, V. A.; Dahl, L. F. J. Am. Chem. Soc. 1969, 91, 3756–3763. (b) Kajitani, M.; Ochiai, R.; Kobayashi, N.; Akiyama, T.; Sugimori, A. Chem. Lett. 1987, 16, 245–248.